VISAS, HOUSING & TRAVEL LOGISTICS

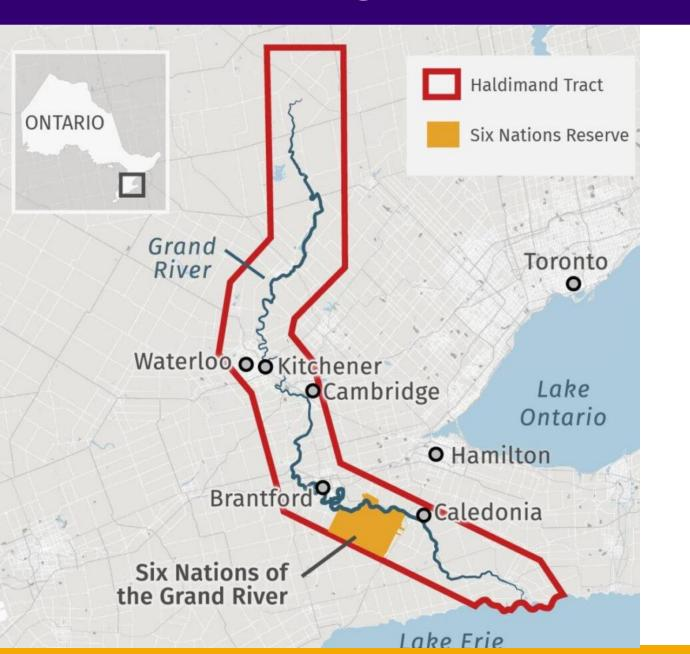
Sinthu Vimaladasan, Student Abroad Advisor

March 18, 2025



wlu.ca

Land Acknowledgement



To recognize the land is an expression of gratitude and appreciation to those whose territory you reside on,

and a way of honouring the indigenous people who have been living and working on the land from time immemorial.

Adapted from: <u>http://www.lspirg.org/knowtheland/</u>







1.	Travel Health Insurance and Coverage
2.	Visas: What, Why and How?
3.	Travel Logistics Tips
4.	Online Pre-Departure Course
5.	Next Steps After Today



Student Speaker: Andreja Japundzic



Student Speakers: Moussa Elsayed, Piyush Verma & Marghoob Ahmad



Travel Health Insurance and Coverage

Health Insurance

- Research coverage (see MyLearningSpace)
- Some key points:
 - Pre-existing medical conditions
 - Medical evacuation
 - Mental health support services in English
 - > Not covered if intoxicated when injured



Health Insurance

- Buy from any company, some ideas:
 - Laurier student union VIP
 - Guard Me (Laurier rate)
 - Offers Mental health services in English called "Keep.me Safe"
- Credit card
- Travel company
- Parents or their workplace





Health Insurance

- Host institutions may require you to purchase their insurance as well
 - This means you may have to buy more than one plan!
- Laurier requires that you show proof you have insurance



Due: Health Insurance

- Provide health insurance info no more than 2 months before exchange
- Summer exchange = 8 weeks before departure
- Submit info through a survey link



Due: SHERM safety plan and Health Insurance

• Fall 2025:

SHERM safety plan is due May 9, 2025 by 11:59pm

- Provide health insurance info no more than 2 months before exchange
 - Due July 3 at 4pm

• Winter 2026:

- SHERM safety plan is due
 September 15, 2025 by
 11:59pm
- Provide health insurance info no more than 2 months before exchange
 - Due November 3 at 4pm



SHERM – International Exchange Safety Plan

Deadline of completion: May 9, 2025

SHERM – International Exchange Safety Plan

Form is found in Journey

SHERM Training – Tuesday, March 25th, 12-1pm EDT, online via Zoom

Search	n Programs									
Any prog	Any program that requires a Waiver/Consent Form will be marked with the 9 icon									
Search Fil	ters									
Keywords	sherm	Pr	ogram Name							
Institution	~	Те	rm(s)	[select]		~	clear			
Field of Stud	dy 🔽 🗸	De	estination	[•						
Language of Instruction	f 🔽 🗸	De	sunation	L						
Q Apply Sea		•	Partner Inst	itution	•	Languages	Term	Options	Showing	20 🗸
SHERM	<u>1.Off-Campus Travel Application</u> Waterloo, Canada								Apply For	T
SHERM	<u>SHERM - International Exchange Safety Pl</u> Wilfrid Laurier University , Canada	<u>an</u>					Winter		Apply For	•
Items 1-2 of 2	Items 1-2 of 2 Showing 20 V									



Housing

Housing



When to book?

• Only book housing after receiving acceptance letter



Housing and Life in Bergen, Norway

Student speaker: Andreja Japundzic

- Where do you live?
- How did you find it?
- How you signed up for housing
- Any deposits or issues?
- Did you have to give an address when applying for your visa?





Housing and Life in Nantes, France

Student speakers: Moussa Elsayed, Piyush Verma & Marghoob Ahmad

- Where do you live?
- How did you find it?
- How you signed up for housing
- Any deposits or issues?
- Did you have to give an address when applying for your visa?





Picking Courses

When to choose the actual host institution courses:

- Once the host institution invites you to select courses
- Usually, 1-4 months pre-exchange or on arrival (depending on host institutions)



Picking Courses

Student speaker: Andreja Japundzic

- When did you choose your courses abroad?
- Any challenges picking courses?
- Tips?
 - Academic system
 - Scheduling
 - Balancing school and travel





Picking Courses

Student speakers: Moussa Elsayed, Piyush Verma & Marghoob Ahmad

- When did you choose your courses abroad?
- Any challenges picking courses?
- Tips?
 - Academic system
 - Scheduling
 - Balancing school and travel



Summary of Timeline

Going on exchange in:	Fall 2025	Winter 2026		
Sinthu will nominate you	March - June	August - November		
You fill out the host application	March - Julie			
The host institution will send your acceptance letter	April - July	September - December		
You apply for your visa				
You arrange housing and book your flight	After getting your acceptance letter. Caution! If you make a non-refundable deposit, Laurier cannot reimburse you			
SHERM safety plan due	May 5	September 15		
You buy health insurance	2+ months before exchange starts			
You choose your actual host institution courses	When the host institution invites you to! 1-4 months pre-exchange, or on arrival			

Is a visa required?

It depends on:

- The host country
- How long you're staying in the country
- Your purpose of travel
- Your citizenship
 - Dual citizens



Is a visa required?

Dual citizens

- You may still need a visa
- The law of your host country still applies to you (and every exchange student!)
- Example:
 - You have British and Canadian passports
 - You break the law while on exchange in UK
 - British law still applies to you
 - The Canadian government offers limited services



==The issuance of the visa does not guarantee your entry in France. This authorization remains subject to therules in force regarding border crossing .==



Study Permit / Visa - what it looks like

- Study Permit / Visa
 - Sticker, electronic, paper

🂵 🖉 Australia **Visa**

Dear XXXX,

Thank you for using AustraliaVisa as your Australian ETA visa provider. Your ETA Visa Application results are attached.

This email confirms the grant of an Australian ETA visa(s) and contains all the necessary information you will need for entry into Australia (details below).

You can also check your Application Details here at any time.

An ETA confirmation email is equivalent to a visa, as there is no stamp or label in your passport and no further need to visit an Australian diplomatic office. Your ETA visa is electronically linked to your passport number.

While checking in at the airport for your Australian-bound flight, the check-in staff can electronically confirm that you have authority to board the flight to Australia.





Where do I find more information?

- Embassy / Consulate Website
- Host Institution Fact Sheet
- Past exchange students Caution!
 - Info changes year to year
- Laurier International staff are not visa experts
 - We're not Embassy staff
 - We have no authority over processing times



Beware of non-official sites

Google

consulate of france in toronto

X 🏮 O

www.embassypages.com > france-consulategeneral-toront...

Consulate General of France in Toronto, Canada

Dec. 15, 2020 — The **consulate** general of **France in Toronto** is located at 2 Bloor Street East, Suite 2200 and can be contacted by telephone on 416 847 1900 as well as by email info@consulfrance-toronto.org.

www.facebook.com > francetoronto - Translate this page

Consulat général de France à Toronto - Home | Facebook

Consulat général de France à Toronto, Toronto (Toronto, Ontario). 4908 likes ... Ambassade de France à Sainte-Lucie / French Embassy in St Lucia. Consulate ...

ca.ambafrance.org > -English- -

French Embassy in Canada - La France au Canada/France in ...

By continuing to browse this website, you are agreeing to our use of cookies.AcceptDisable cookiesPrivacy policy. Quick Links **Embassy**. Vancouver · **Toronto** ...

ca.ambafrance.org > *

Applying for a French visa in Canada - La France au Canada ...

Visa applications filed in Canada are processed by the **Consulate** General of **France** in Montreal.





Visa may be processed by a 3rd party

Submit your application to the visa center



Once you have completed your online application, all you have to do is submit it to your local visa center provides you with all necessary information on how and where to submit your application **C**.

In Canada, Visa applications for France can be submitted in four centers :

VFS Global center in Toronto 2 Bloor street West Unit 762 M4W 3R1 Toronto Ontario

VFS Global center in Montréal Unit 820, 1010 rue Sherbrooke Ouest Entrance on Metcafe street Montréal

VFS Global center in Vancouver 580 Hornby Street Unit 440 BC V6C 3B6 Vancouver

VFS Global center in Ottawa

2211 Riverside Drive Unit 403 ON K1H7X5 Ottawa

Track your visa application



Once your application is submitted track its progress , and see how and when you can collect your pasport and how to prepare for your trip to France. If you have any question regarding your visa application, you can contact VFS call center (+ 1) 613 927 92 66 (From 9 a.m Atlantic time to 4 p.m Pacific time) Info.FranceCanada@vfsglobal.com




When to apply?

- After acceptance letter
- *Tip*: Prepare all other documents, then can apply as soon as you receive acceptance letter
- Letter of Acceptance from Partner and letter of offer from Laurier



- How to apply?
 - In person, online, or through mail
 - Your passport is at Embassy while you wait



Tips from past students:

• You may need to enclose a courier envelope so they can courier your passport back to you





Tips from past students:

- You may need to provide photos
- Health Insurance
- Bank account statement
- Letters from Laurier and Home institution
- Address of accommodations



Student speaker: Andreja Japundzic

- Researching a visa
- Did you need one?
- Application process
 - paperwork needed
 - ➢ in-person, electronic, by mail
 - ➤ Timing
- Tips?



Student speakers: Moussa Elsayed, Piyush Verma & Marghoob Ahmad


- Researching a visa
- Did you need one?
- Application process
 - paperwork needed
 - ➢ in-person, electronic, by mail
 - ➤ Timing
- Tips?



REMINDER! MyLearningSpace Hawk Abroad Online Pre-Departure



MyLS Hawk Abroad Online Pre-Departure



DUE DATE:

May 5th, 2025 at 11:59pm (Fall 2025 and Winter 2026)



MyLS Hawk Abroad Online Pre-Departure

Certificate of Completion

- Once the final quiz is completed you will receive a certificate
- Certificate found under 'Awards'



- Make sure to save it
- Submit in Journey in SHERM safety plan (by May 9th, 2025)



SHERM Safety Plan (Journey)

DUE DATE:



May 9th, 2025 at 11:59pm (Fall 2025)

September 15th, 2025 at 11:59pm

(Winter 2026)



Tips I Wish I Had Known

Before Going on Exchange

Tips I wish I had known before exchange

Students Abroad:

- Packing tips
- Getting your phone set up in the host country
- Meet people by getting involved in activities and events at host institution/country
- Other tips from exchange alumni





Pre-departure Training

March 10, 12 -1pm, Zoom (Mandatory)

✓ Exchange 101: what's next in the exchange process

March 18,12-1pm, Zoom (Mandatory)

 \checkmark Visas, housing, and other travel logistics

• March 20,12-1 pm, Zoom (for students going to France)

□ France visa process presented by Campus France

March 25,12-1 pm, Zoom (Mandatory)

□ SHERM Safety Plan Information Session

May 5, 11:59pm, MyLearningSpace (Fall 2025 / Winter 2026)

Deadline: MyLS course Laurier International <u>ONLINE</u> pre-departure

• May 9, 11:59pm, Journey

□ SHERM safety plan due (for exchanges starting Fall 2025)

September 15, 11:59pm, Journey

□ SHERM safety plan due (for exchanges starting Winter 2026)



Your Next Steps

Host application

- Due date? Prepare documents
- Research visa
 - Required? Prepare documents
- Budget (financial coaching available)
- MyLS online pre-departure due May 5th

(**Not** CCTA, housing, or flight right now...)



Questions?

exchange@wlu.ca

